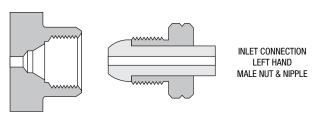


PRESSURES UP TO 3000 PSI

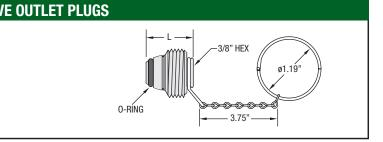
CYLINDER VALVE OUTLET LEFT HAND FEMALE



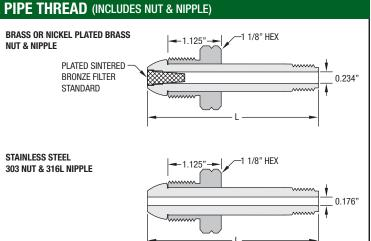
CONNECTION NO. 590

All dimensions are in inches - for reference only, subject to change.

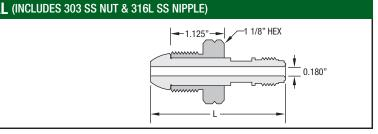
	CYLIND	ER VAL
PART NUMBER	DESCRIPTION	L
PLU-590BR	BRASS W/ BUNA O-RING LESS RING & CHAIN	1.00"
PLU-590BR-R	BRASS W/ BUNA O-RING	1.00"
PLU-590CH-R	NICKEL PLATED BRASS W/ BUNA O-RING	1.00"
PLU-590SS-TR	303 STAINLESS STEEL W/ PTFE 0-RING	1.00"



	INLETS X 1/4" MALE N	NATIONAL	. PIPE THREAD
PART NUMBER	DESCRIPTION	L	BRASS OR NICKEL PL
INL-590BR-4M-56R	BRASS W/ FILTER	3.50"	NUT & NIPPLE
INL-CV590BR-4M	BRASS W/ CHECK VALVE	3.50"	PLATE BRON
INL-590CH-4M-56R	NICKEL PLATED BRASS W/ FILTER	3.50"	STAND
INL-CV590CH-4M	NICKEL PLATED BRASS W/ CHECK VALVE	3.50"	
INL-590SS-4M-42	STAINLESS STEEL	2.625"	STAINLESS STEEL 303 NUT & 316L NIPP
INL-590SS-4M-42V	STAINLESS STEEL W/ VITON O-RING	2.625"	303 NOT & STOL NIFF
INL-590SS-4M-56	STAINLESS STEEL	3.50"	
INL-590SS-4M-56V	STAINLESS STEEL W/ VITON O-RING	3.50"	
INL-590SS-4M-70R	STAINLESS STEEL W/ FILTER	4.375"	
INL-CV590SS-4M	STAINLESS STEEL W/ CHECK VALVE	2.625"	



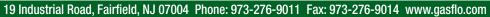
	INLETS X 1/4	MALE FA	CE SEAI
PART NUMBER	DESCRIPTION		L
INL-590SS-4MFS-44	STAINLESS STEEL 12 Ra		2.75"
INL-590SS-4MFS-44V	STAINLESS STEEL W/ VITON 0-	RING 12 Ra	2.75"
INL-590SS-4MFS-P	STAINLESS STEEL 9 Ra EP		2.75"
Available with Check Valve	upon request	EP = Electropol	ished ID



INLETS X ORBITAL TUBE WELD STUB (INCLUDES SILVER PLATED 303 SS NUT & 316L SS NIPPLE)						
PART NUMBER	DESCRIPTION	L	Т			
INL-590SS-4TS-42F	STAINLESS STEEL 12 Ra *	2.625"	1/4"0D x .035" WALL	1.125"—— 1 1/8" HEX		
INL-590SS-4TS-P	STAINLESS STEEL 9 Ra EP *	2.625"	1/4"0D x .035" WALL			
INL-CV590SS-4TS	STAINLESS STEEL W/ CHECK VALVE	2.625"	1/4"0D x .035" WALL	0.180"		
INL-590SS-6TS	STAINLESS STEEL 12 Ra	2.625"	3/8"0D x .035" WALL	0.75"		
INL-590SS-6TS-P	STAINLESS STEEL 9 Ra EP	2.625"	3/8"0D x .035" WALL	L		
INL-590SS-8TS	STAINLESS STEEL 12 Ra	2.625"	1/2"0D x .049" WALL	l l		
INL-590SS-8TS-P	STAINLESS STEEL 9 Ra EP	2.625"	1/2"0D x .049" WALL	*PTH-7 Pigtail Handle available EP = Electropoli		



GasFlo Products Inc. CGA Compressed Gas Service Cylinder Connections are Manufactured to CGA V-1 Standards
Additional materials and configurations available on request. Minimum order quantities may be required.

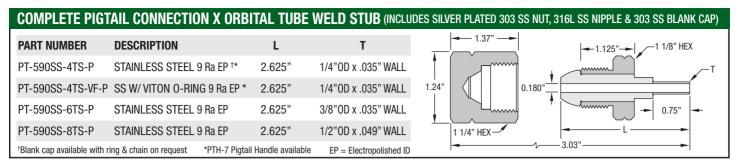



GASFLOPRODUCTS

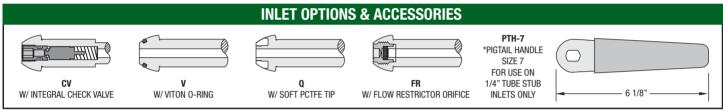
© GasFlo Products, Inc. 2014

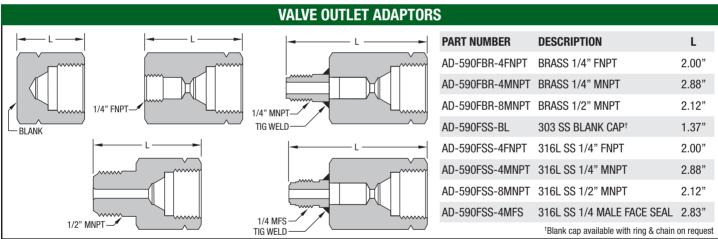


PRESSURES UP TO 3000 PSI









3 PIECE ADAPTORS (INCLUDES 303 SS NUT, 316L SS NIPPLE & SS OUTLET ADAPTOR) **DESCRIPTION PART NUMBER** (approx.) AD-590M716M-SS STAINLESS STEEL CGA 590 MALE X CGA 716 MALE 4.00" AD-590MBS6M-SS STAINLESS STEEL CGA 590 MALE X BS 6 MALE 3.50 STAINLESS STEEL CGA 590 MALE X DIN 6 MALE 3.25 AD-590MD6M-SS AD-590MAFNORCM-SS STAINLESS STEEL CGA 590 MALE X AFNOR C MALE 3.50 AD-590MJ26RM-SS STAINLESS STEEL CGA 590 MALE X JIS 26R MALE 3.25 TIG WELD

VALVE, FITTING OR OTHER COMPONENT FUNCTION, PROPER INSTALLATION, MATERIALS COMPATIBILITY, ADEQUATE RATINGS, OPERATION AND MAINTENANCE ARE THE RESPONSIBILITY OF THE SYSTEM DESIGNER AND USER.



PRODUCT FAILURE, IMPROPER SELECTION OR IMPROPER USE OF THE PRODUCTS AND/OR SYSTEMS DESCRIBED HEREIN OR RELATED ITEMS CAN CAUSE DEATH, PERSONAL INJURY AND PROPERTY DAMAGE.



GasFlo Products Inc. CGA Compressed Gas Service Cylinder Connections are Manufactured to CGA V-1 Standards

Additional materials and configurations available on request. Minimum order quantities may be required.



